COVID-19 NOVEL CORONAVIRUS October 18, 2021 - Update



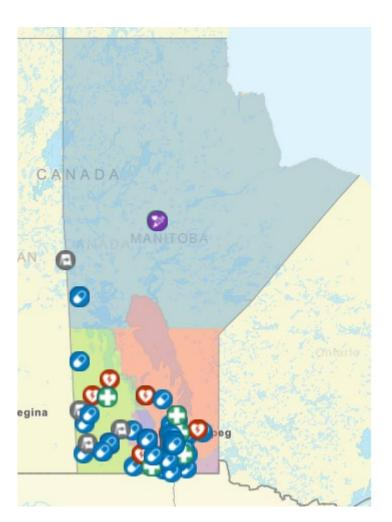


3rd Dose Recommendation

- Manitoba continuing to expand recommendations for 3rd dose
- Today, expanding to include First Nation people living on reserve
- Approximately 7,200 people
- Third dose to be given at least six months after the last vaccine received

Vaccine Finder

- Eligible people can get their flu and COVID vaccines at the same time, when needed
- The online COVID vaccine finder now includes flu shots
- Find it at protectmb.ca or manitoba.ca/vaccine





COVID-19 NOVEL CORONAVIRUS October 18, 2021 - Update





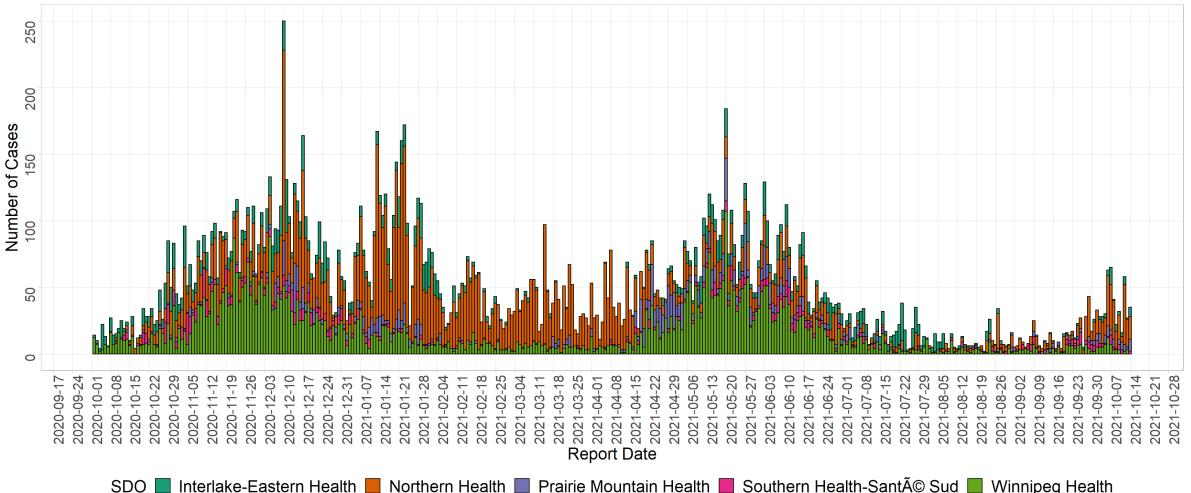
COVID-19 Cases – As of Oct. 15

Metric	On-Reserve	Off-Reserve	Total First Nations	Percentage of Total
New Cases	31	5	36	39%
Presumed active cases	301	53	354	49%
Current hospitalizations	15	13	28	30%
Current ICU	3	2	5	31%
5-day Test Positivity Rate	10%	3%	8%	3%*
Total Cases	9,346	9,560	18,906	30

* 5 day test positivity rate for Manitoba



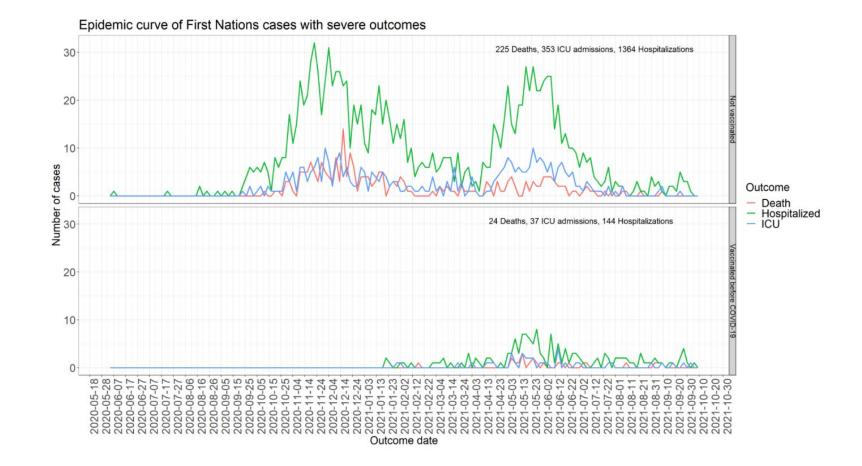
Epidemiologic Curve - First Nations COVID-19 Epidemic Curve by RHA





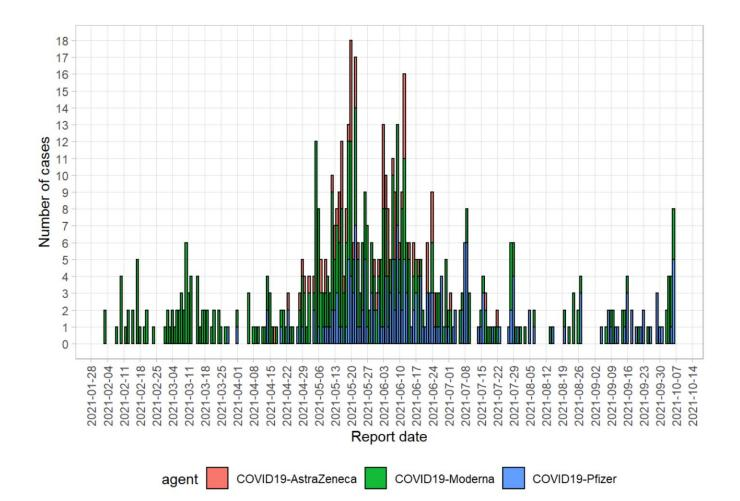
First Nations Immunization Update

- 199,461 doses
- 105,342 people
- On-reserve coverage:
 - 82.6% full
 - 11.1% partial
- Off-reserve coverage
 - 64.5% full
 - 5.8% partial



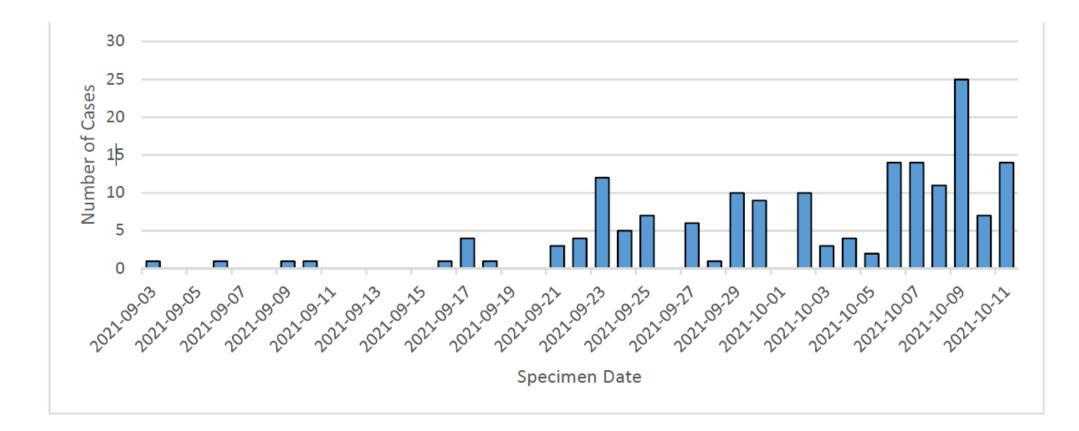


Breakthrough case epidemic curve





Community 1: Outbreak began Sept. 3





Overall cases

Age Group	Frequency	Proportion
0-9	38	22.2
10-19	43	25.1
20-29	32	18.7
30-39	17	9.9
40-49	13	7.6
50-59	14	8.2
60-69	11	6.4
70-79	2	1.2
80-89	1	0.6
Total	171	100.0
Age range	0-80	
Average age	36.0	
Median age	30	6.0

Cases among fully-vaccinated people

Age Group	Frequency	Proportion	
12-19	8	13.8	
20-29	17	29.3	
30-39	5	8.6	
40-49	8	13.8	
50-59	11	19.0	
60-69	7	12.1	
70-79	1	1.7	
80-89	1	1.7	
Total	58	100.0	
Age range	12-80		
Average age	38.9		
Median age	37.5		



Community 1: Severe outcomes by vaccination status

Outcome	Frequency	Fully vaccinated	Partially vaccinated	Unvaccinated / not yet protected	Ineligible
Hospitalization	4	0	1	2	1
Death	1	0	1	0	0

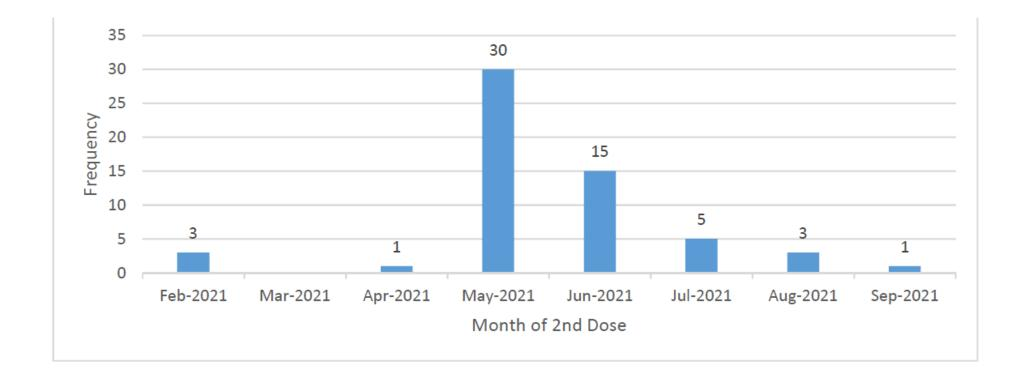
Community 1: Vaccination Status for All Eligible Cases

Of 171 cases, 124 were eligible to receive the vaccine

Status	Count	Proportion of Eligible Cases
Fully vaccinated	58	46.8
Partially vaccinated	18	14.5
Unvaccinated / not yet protected	48	38.7



Community 1: Fully vaccinated COVID cases, by month





Community 2: Outbreak began Sept. 19

Overall cases

Age Group	Frequency	Proportion
0-9	40	36.7
10-19	24	22.0
20-29	10	9.2
30-39	13	11.9
40-49	10	9.2
50-59	7	6.4
60-69	5	4.6
Total	109	100.0

Age range	0-68
Average age	21.2
Median age	15.0



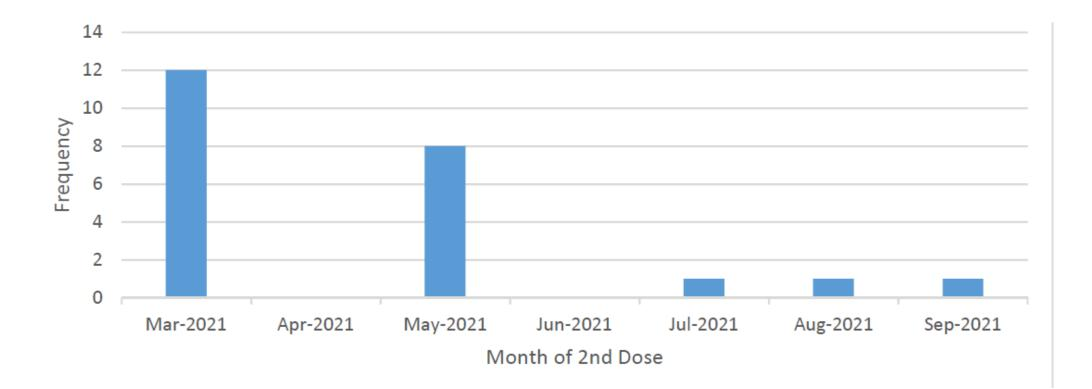
Community 2: Vaccination Status for All Eligible Cases

Of 109 cases, 63 were eligible to receive the vaccine

Status	Count	Proportion of Eligible Cases
Fully vaccinated	23	36.5
Partially vaccinated	8	12.7
Unvaccinated / not yet protected	32	50.8



Community 2: 2nd Dose of fully vaccinated COVID cases, by month





Community 3: Outbreak began Sept. 27

Overall cases

Age Group	Frequency	Proportion
0-9	10	38.5
10-19	4	15.4
20-29	3	11.5
30-39	2	7.7
40-49	1	3.9
50-59	1	3.9
60-69	4	15.4
70-79	1	3.9
Total	26	100.0



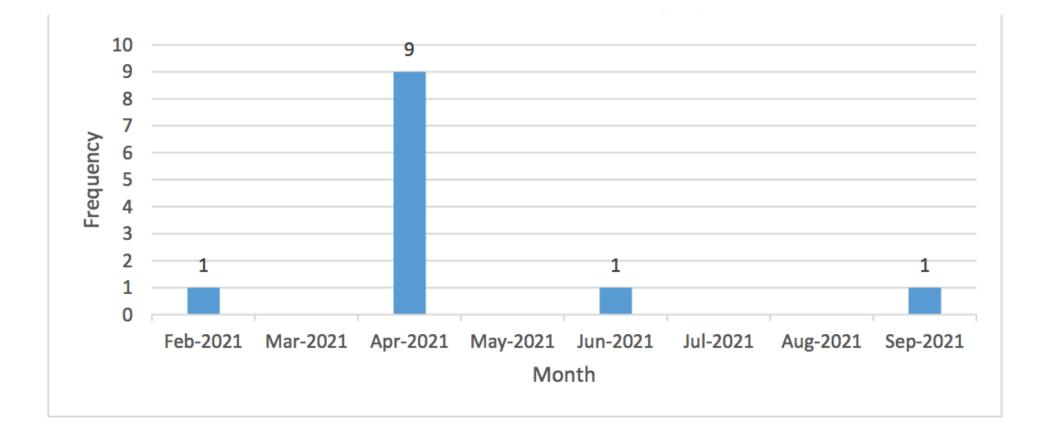
Community 3: Vaccination Status for All Eligible Cases

Of 26 cases, 12 were eligible to receive the vaccine

Status	Count	Proportion of Eligible Cases
Fully vaccinated	12	100.0
Partially vaccinated	0	0.0
Unvaccinated / not yet protected	0	0.0



Community 3: 2nd Doses of Fully-Vaccinated Cases, by month





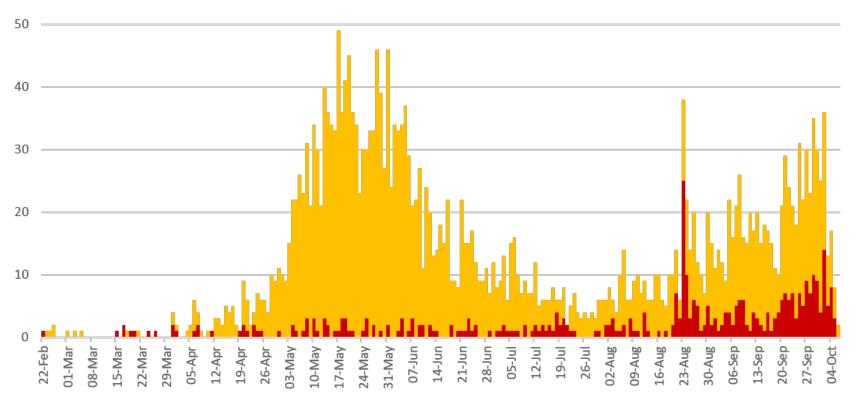
Infection After Vaccination

	All of Manitoba, including First Nations	Non-First Nations	First Nations	First Nations proportion (%)
Breakthrough cases	1,241	857	384	30.9
Hospitalizations	85	56	29	34.1
ICU	5	2	3	60.0
Fatalities	20	15	5	25.0

As of October 10



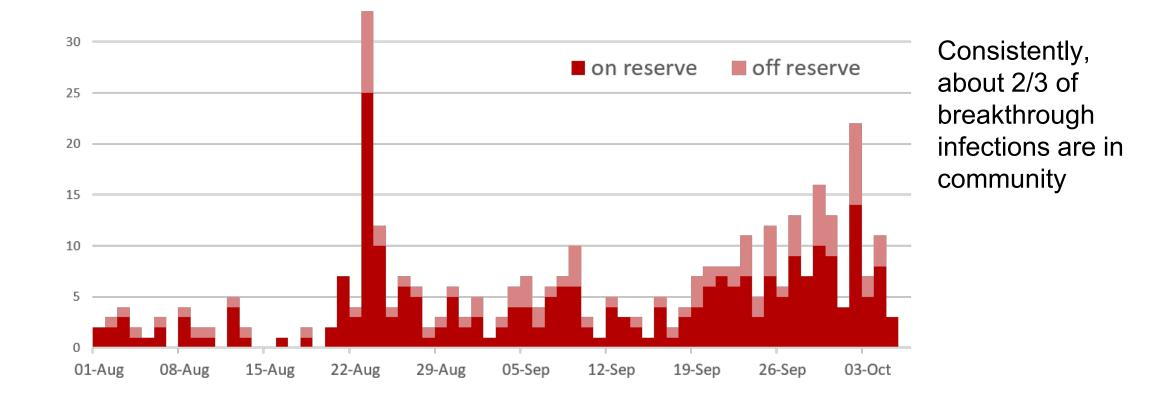
First Nation Breakthrough Cases



The proportion of breakthrough infections occurring in First Nations has increased since August.

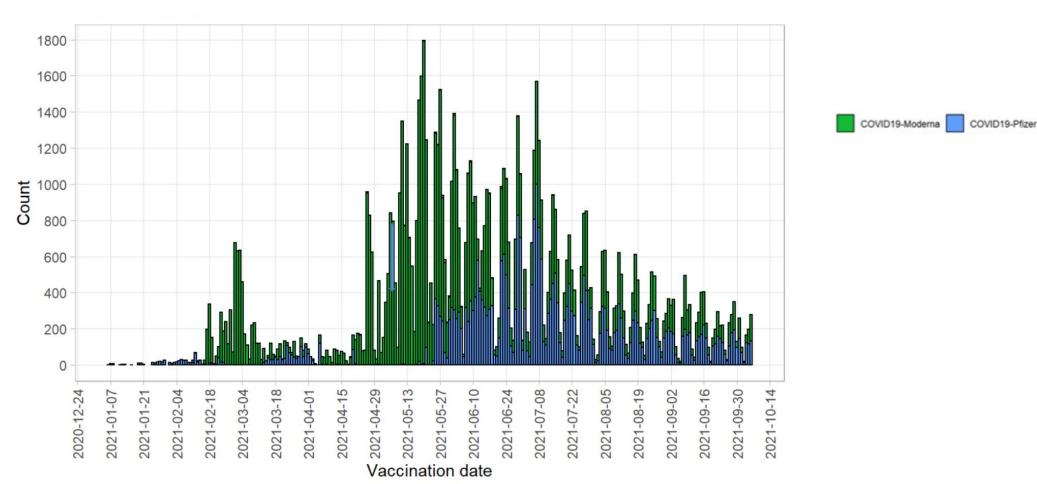


First Nation Breakthrough Cases





Vaccine Coverage Timeline for Dose 2



COVID-19 Novel coronavirus

